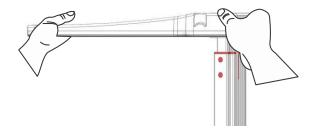
## 1. Height rod calibration:

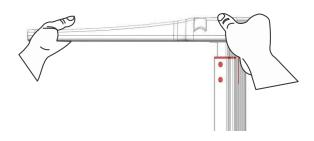


1. Pull up the height rod as figure.

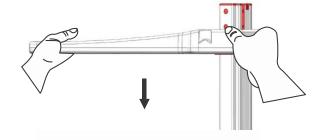


2. Place both hands in place as figure and open the height rod's head.

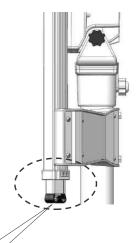
## 2. Inner height rod adjustment:



1. Place both hands in place as figure to hold the height rod's head.

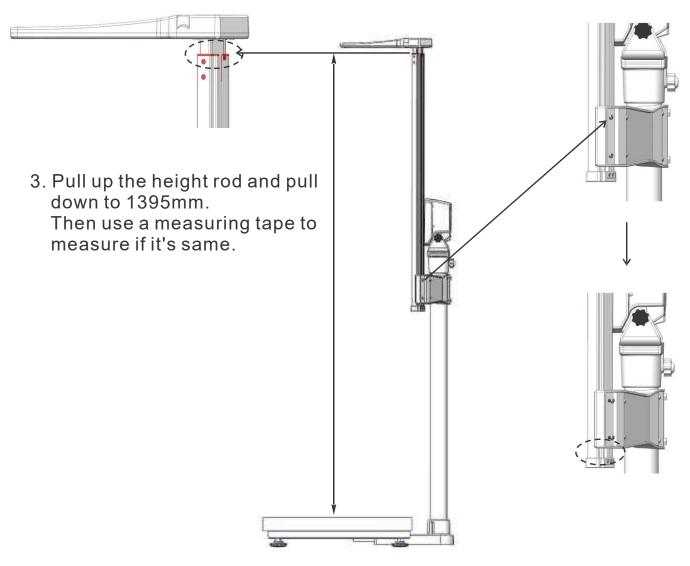


2. Pull down the height rod's head.



Note: If the inner height rod slide down easily, you could adjust the screw.

(Turn the screw clockwise to loosen or anti-clockwise to tighten.)



4. If there is any tolerance, please loose screws first.

5. Pull the measuring rod up or down to adjust the height till no tolerance.